

# LT<sub>series</sub> LED controller

# M1/M2/M6

R



#### 1. Parameter:

#### Remote:

Model: M1/M2/M6

Working Voltage: 3Vdc (Cr2032 Button Battery)

Working Frequency: 433.92 MHZ
Remote Distance: 30m
Working Temp.: -30°C~55°C
Weight(N.W.): 42g

#### CV Receiver:

Model: M3-3A Input Voltage: 12~24Vdc

Current Load: 3A×3CH Max. 9A Max Output Power: Max. 108W @ 12V

Max. 216W @ 24V

Protection: Short Circuit / Over Current

 $\begin{tabular}{lll} Working Temp.: & -30^{\circ}C{\sim}55^{\circ}C \\ Weight(N.W.): & 47g \\ \end{tabular}$ 

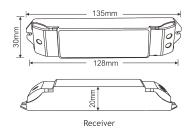


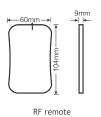


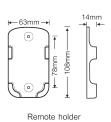


Skylighting offers 3 types of LT series LED controllers. M1/M2/M6

## 2. Product Size:









## 3. Way To Operate The Remote:

M1/M2/M6 sleep mode: when the Remoter unattended operation over 30s, it can automatically enter standby mode to extend battery life. press any of these four keys to continue.

